Community Needs and Resources

LUDLOW

January 2023





Ludlow Profile

Census Data



Census Data: Age



Total Population: 21,291

Median Age Ludlow

The median age of Our Community is

44.0 years-old

This is **older than** the U.S. median age of 38.1 years.

Median age of the population versus U.S. for the 1-ZCTA area (ACS 2015-2019).

Number of Children Under 5 Years

Ludlow

833

3.9% of our Community are children under 5 yrs old

Number of Seniors in Our Community

Ludlow

4,334

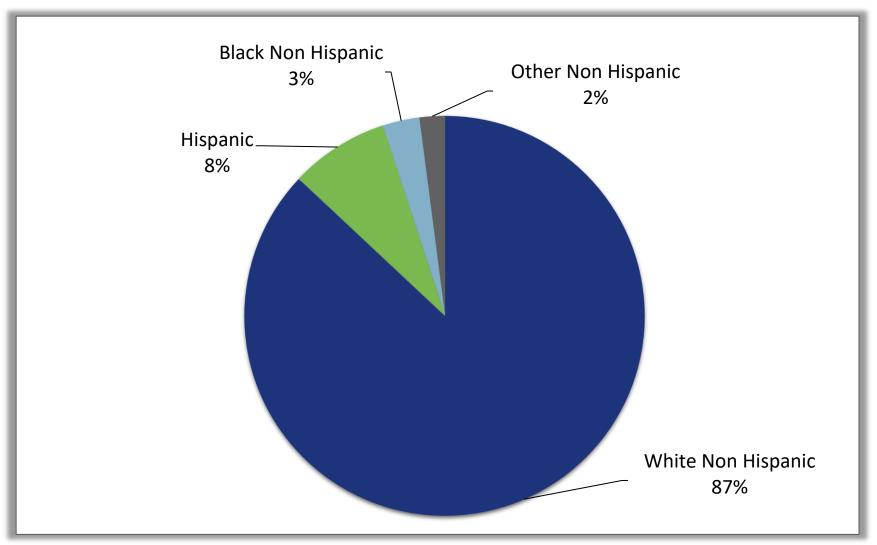
20.4% of our Community are senior 65+ yrs old

Source: Broadstreet, ACS 2015-2019

Source: U.S. Census Bureau, 2020 Census Redistricting Data (Public Law 94-171)

Census Data: Race & Ethnicity in Ludlow

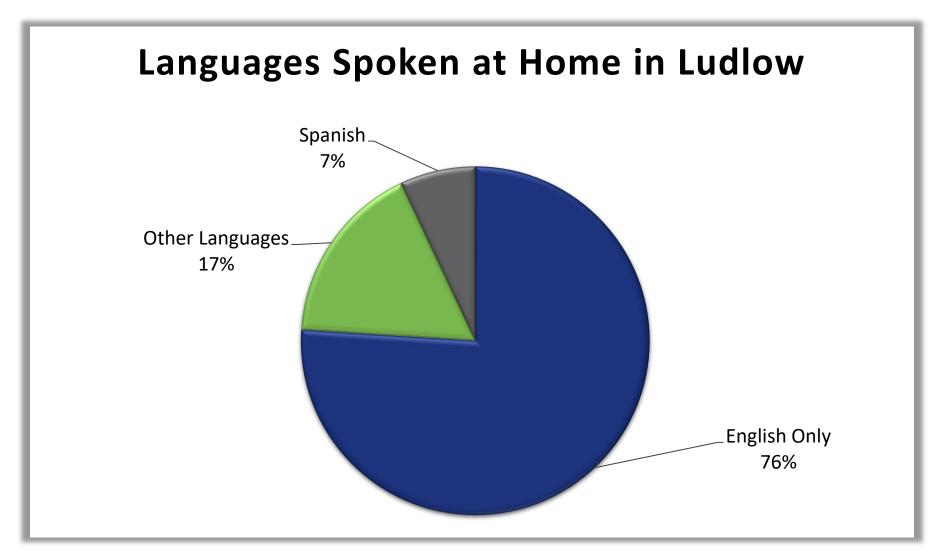




Source: U.S. Census Bureau, 2020 Census Redistricting Data (Public Law 94-171)

Census Data: Language

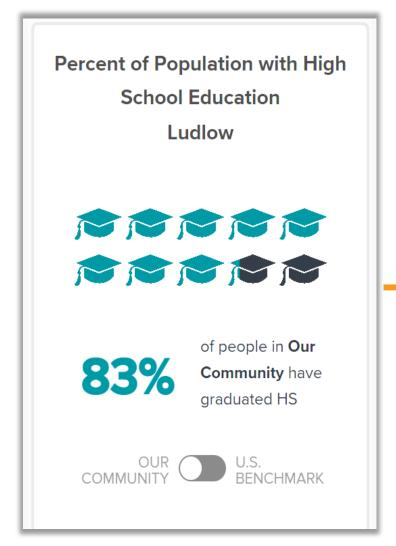




Source: U.S. Census Bureau, 2020 Census Redistricting Data (Public Law 94-171)

Census Data: Education





compared to 88% of US population

Source: Broadstreet, ACS 2015-2019

Census Data: Income



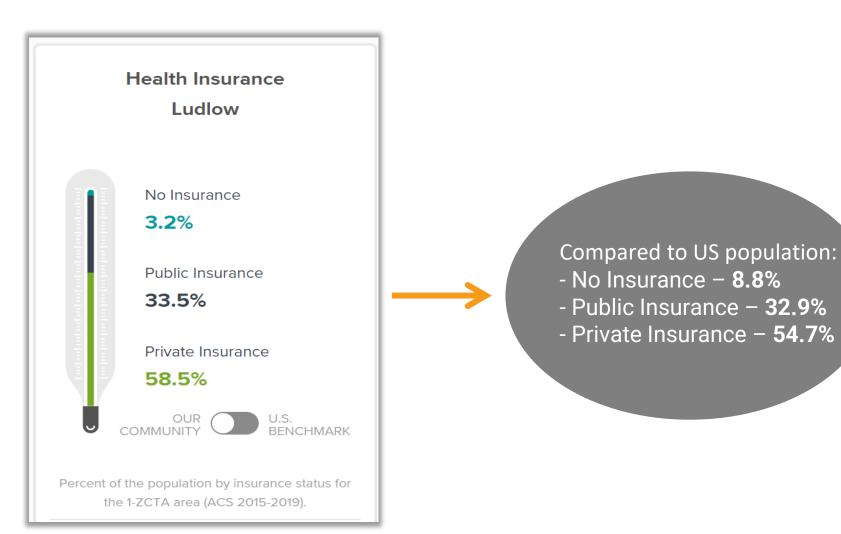




compared to 22% of US population

Census Data: Health





Source: Broadstreet, ACS 2015-2019

Ludlow Profile

COVID-19 Data



COVID Data: Ludlow

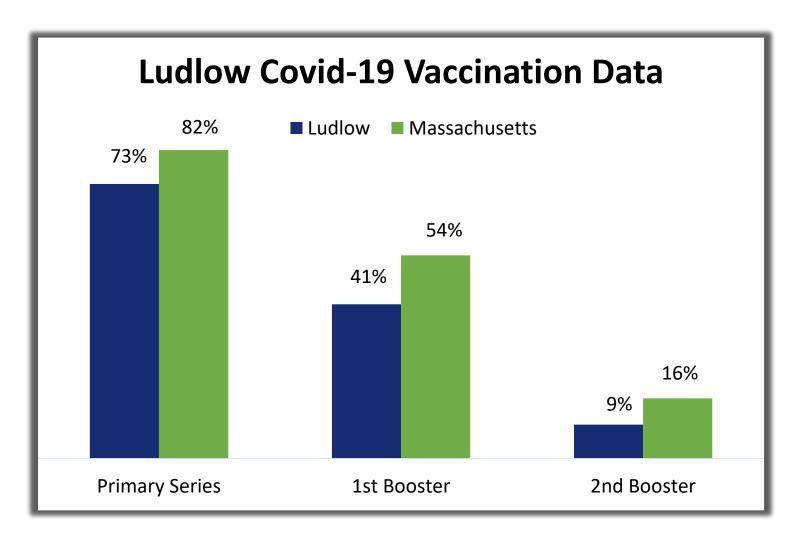


Total Population: 21,002

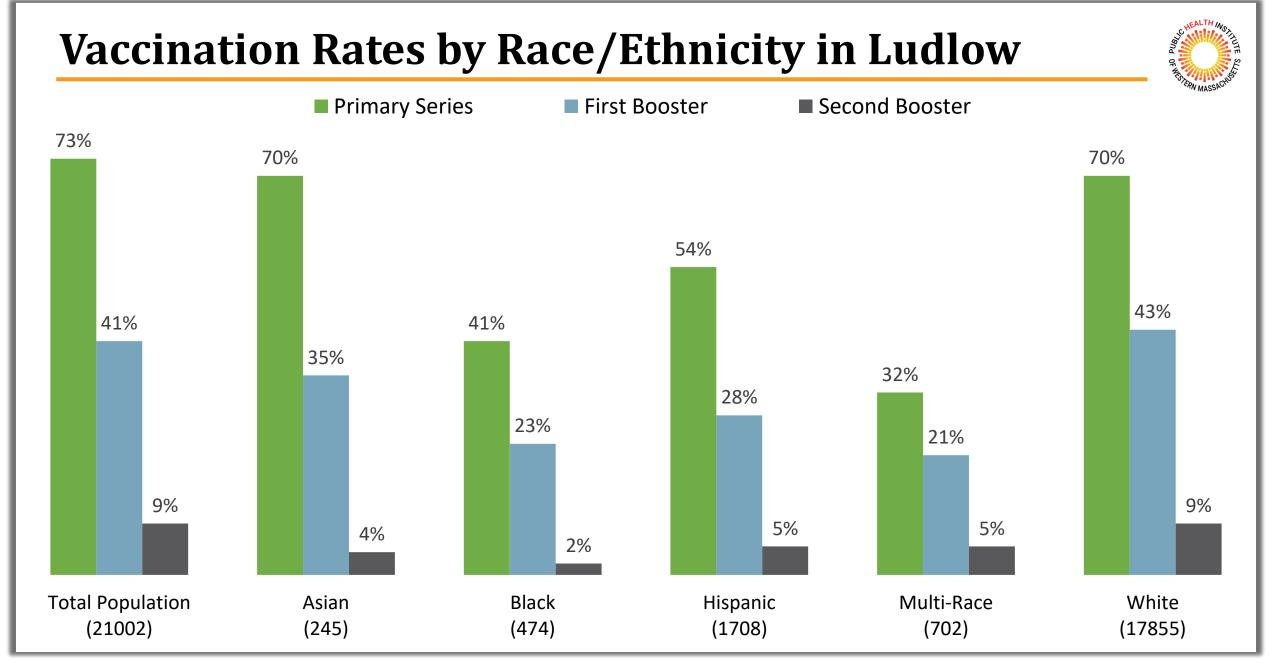
Total COVID Cases: 7,085

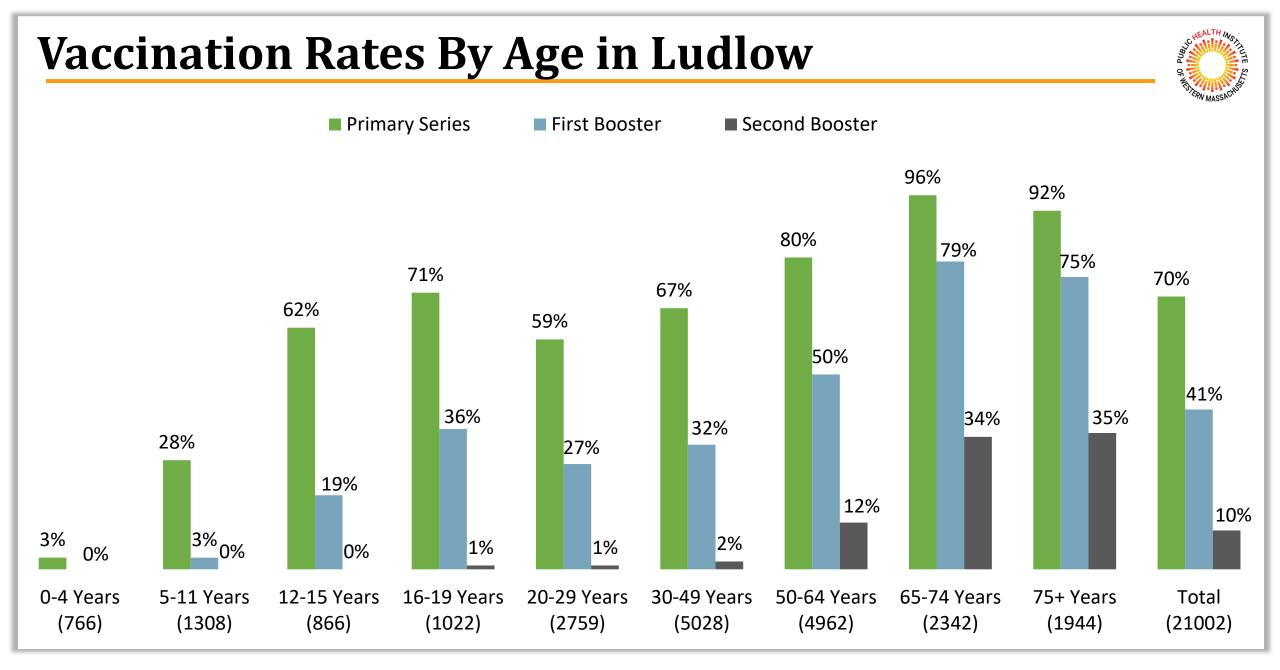
Total COVID Deaths: 29*

*death total from 2020 & 2021 only.



Source: MA Department of Public Health Covid-19 Response Reporting, October 2022





COVID Community Impact Survey (CCIS)

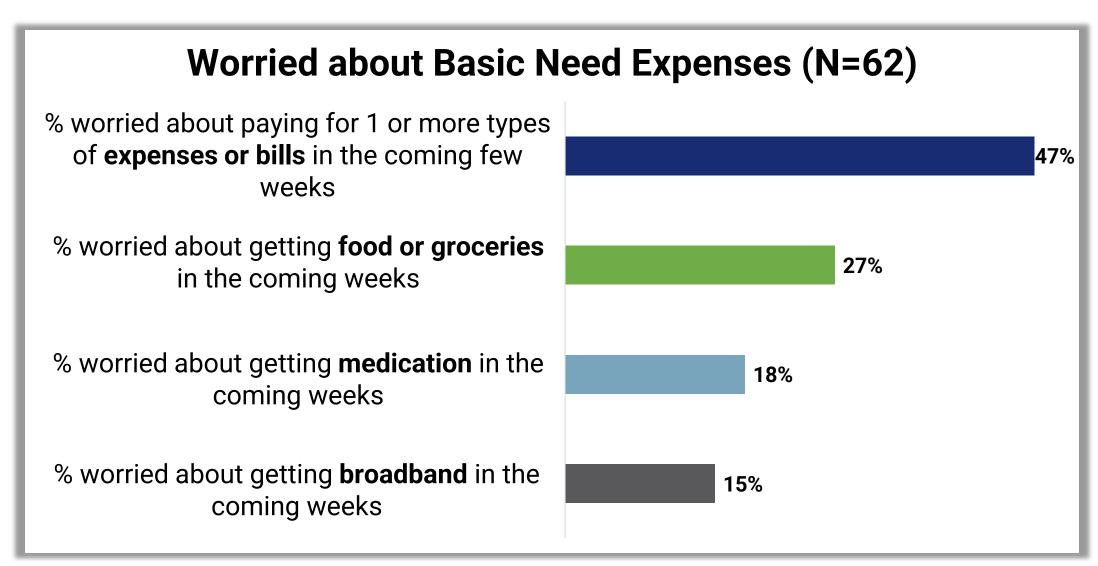


In **November 2020**, the MA Department of Public Health implemented the survey to better understand the most pressing health needs facing the Commonwealth due to the pandemic, including the social and economic consequences

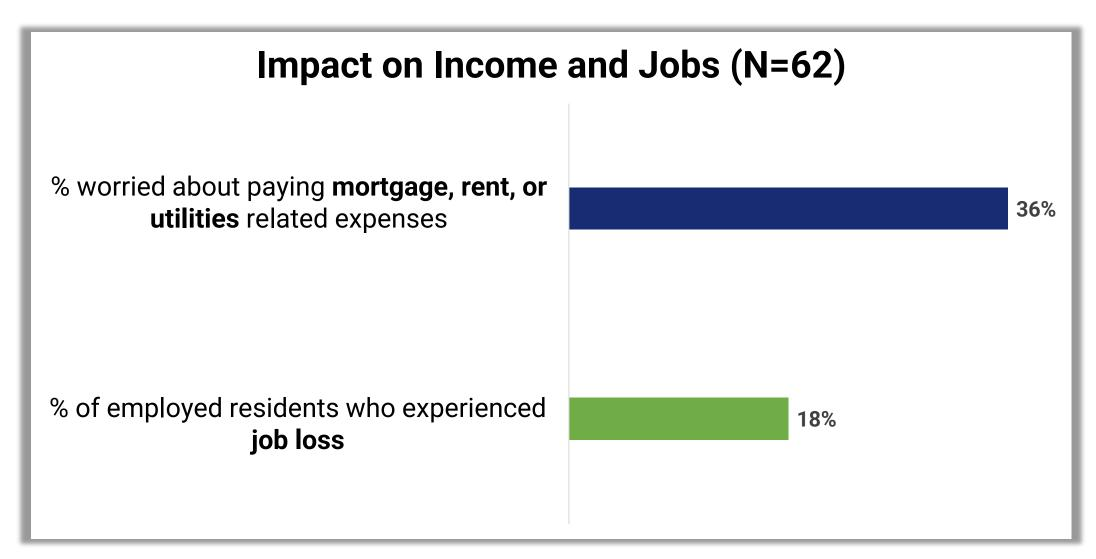
- Over 33,000 adult respondents and over 3,000 youth (under 25) in the final sample.
- DPH targeted priority populations. There was good participation from LGBTQ,
 Indigenous, non-English speaking, Asian American, Latinx, deaf/hard of hearing, and black communities.
- In Ludlow, there were 62 respondents.

It is important to note that these findings are only representative of those who participated in the survey and may not be representative of the experiences of everyone in Ludlow or have good representation from priority populations.

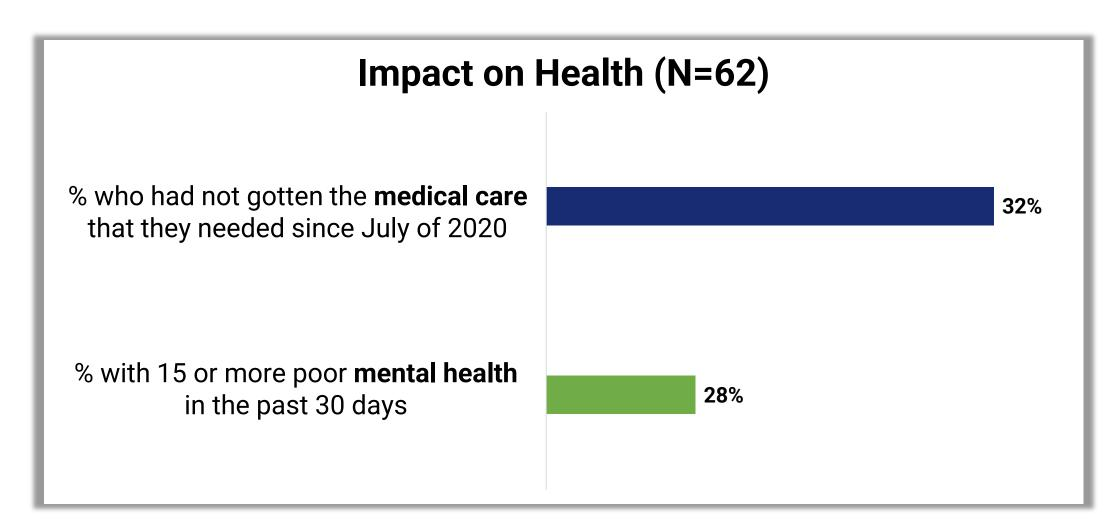




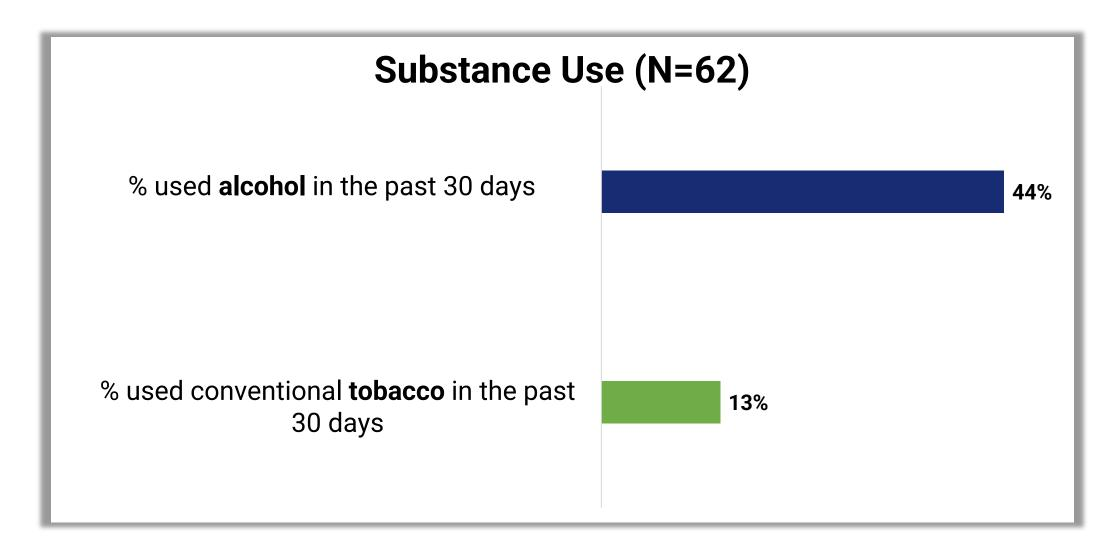












Ludlow Profile

413 Cares Resources



413Cares Overview



- Central place for up-to-date information about local community services and how to access them
- Input from social service and health care agencies
- Bi-directional referral capability and helpful tools for community-based organizations
- Completely FREE to use
- Funded by Baystate Health and the MA Department of Public Health
- Built on the findhelp.org national platform



Support and Vested Interest for 413 Cares







































Funders



ADVANCING CARE. ENHANCING LIVES.



413 Cares Partnerships



Partnerships aim to direct people to specific types of needed resources

- <u>Digital Resources</u>
- Addiction and Recovery Resources
- Food Navigation
- Mentoring
- Breaking Stigma of Substance Use



More partnerships are on the horizon!

413Cares Engagement



As of December 2022



413Cares Growth

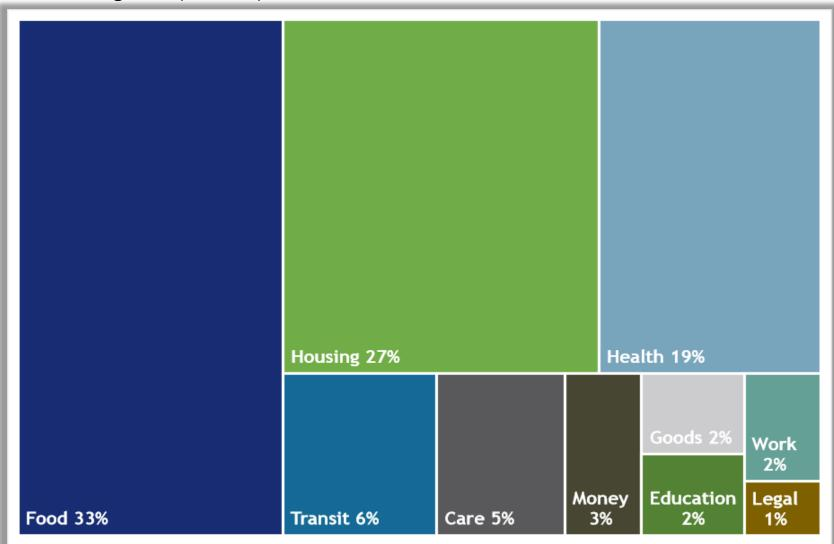


Activity	2021	2022	% Increase		
Searches	17,841	31,762	78%		
Users	4,812	8,065	68%		
Programs Added	325	481	48%		
Programs Claimed	113	202	79%		

What are people searching for in Ludlow?



Search categories (all time) in Ludlow



Search terms (all time) in Ludlow

Term	Searches
food	24
housing	15
food delivery	14
grant for people	14
food pantry	12
transportation	11
help pay for food	11
transitional income	10
heating	8
housing assistance	7
help find housing	6
government food	6
utility bills	5
men batterer program	5
michael j. dias	5

Ludlow Programs on 413 Cares



- 564 programs serving Ludlow on 413Cares
- 269 programs are claimed

	Food	Housing	Goods	Transit	Health	Money	Care	Education	Work	Legal
# of Local Programs	39	100	28	16	288	88	345	189	63	42

Local = Programs that provide services throughout a county, city, or a postal/zip code.

413 Cares Supporting Ludlow



- Raising awareness of existing services
- Connecting people to needed services and programs
- Connecting service providers to each other







- Schedule trainings for community providers, offices, stakeholders, and constituent service staff to get more programs claimed and people connected to services
 - To schedule a training, contact 413Cares Staff:
 - Liv Anna Homstead, LHomstead@publichealthwm.org and
 - Francheska Bermudez, FBermudez@publichealthwm.org
- **Distribute materials** tip cards, posters
 - Available in English and Spanish, and other languages upon request
- Use the search widget on your site





Interested in More Data?

MA COVID Community Impact Survey (CCIS)

For CCIS questions and to submit a request, contact:

Kathleen Szegda

Victoria Hill

kszegda@publichealthwm.org

vhill@publichealthwm.org



www.publichealthwm.org/what-we-do/research-evaluation/reports/COVID-Impact-TA

2022 Baystate Wing Community Health Needs Assessment

https://www.baystatehealth.org/about-us/community-programs/community-benefits/community-health-needs-assessment



Contact Us

Jessica Collins

Executive Director

jcollins@publichealthwm.org

413-794-2520

A l

Andrea Freeman

Liv Anna Homstead

413Cares Manager

LHomstead@publichealthwm.org

413-795-0594

Policy Director

afreeman@publichealthwm.org

978-895-0960

Sarita Hudson

Senior Director of Programs & Development

shudson@publichealthwm.org

413-794-7600



QUESTIONS?

