Western Massachusetts COVID-19 County Data Dashboard

Over the 2-Week Period of June 26, 2022–July 9, 2022



PUBLIC HEALTH INSTITUTE OF WESTERN MASSACHUSETTS

PARTNERS FOR HEALTH EQUITY

Questions?

Contact Kathleen Szegda, PhD., M.P.H., M.S. Director of Community Research and Evaluation KSzegda@PublicHealthWM.org

Statewide COVID-19 Data

Western Mass COVID-19 County Data Dashboard

Current 2-Week Period: June 26–July 9, 2022 Prior 2-Week Period: June 19–July 2, 2022

CASES

Confirmed Cases (current 2 week period) 18,996

Prior 2-week period: 18,806

Cumulative Confirmed Cases: 1,783,187

Average Daily Cases per 100,000

(current 2 week period)

19.3

Prior 2-week period: 19.3

TESTS

Tests (current 2 week period)

294,655

Prior 2-week period: 343,509

Percent Positive Tests (current 2 week period)

7.05%

Prior 2-week period: 6.04%

DEATHS

Deaths (current 2 week period) 111

Cumulative Confirmed & Probable Deaths: 21,068

Symbols indicate change when compared to prior two-week period. For New Cases, Incidence per 100,000, and Total Tests: Higher (upward arrow) means the number in the current twoweek period is higher than the prior period. Lower (downward arrow) means the number in the current two-week period is lower than prior two-week period. No change (equal sign) means the number in the current two-week period is the same as the prior period. For Percent Positivity: less than 0.10% difference in the percent positivity is considered No change (equal sign).

Data sources: MDPH, 7/14/2022 COVID-19 Weekly Public Health *Report* Raw Data & *COVID-19 Daily* Dashboard https://www.mass.gov/info-details/covid-19-responsereporting.



Berkshire County COVID-19 Data

Western Mass COVID-19 County Data Dashboard

Current 2-Week Period: June 26–July 9, 2022 Prior 2-Week Period: June 19–July 2, 2022

CASES

Confirmed Cases (current 2 week period)

459

Prior 2-week period: 459

Cumulative Confirmed Cases: 29,333

TESTS

Tests (current 2 week period)

6,132 Prior 2-week period: 7,753



MA: 7.05%

Prior 2-week period: 6.32%

DEATHS

Deaths (current 2 week period)

Cumulative Confirmed & Probable Deaths: 396

Symbols indicate change when compared to prior two-week period. For New Cases, Incidence per 100,000, and Total Tests: Higher (upward arrow) means the number in the current twoweek period is higher than the prior period. Lower (downward arrow) means the number in the current two-week period is lower than prior two-week period. No change (equal sign) means the number in the current two-week period is the same as the prior period. For Percent Positivity: less than 0.10% difference in the percent positivity is considered No change (equal sign).

Data sources: MDPH, 7/14/2022 COVID-19 Weekly Public Health Report Raw Data & COVID-19 Daily Dashboard https://www.mass.gov/info-details/covid-19-responsereporting.



Average Daily Cases per 100,000 (current 2 week period)

25.4

MA: 19.3

Prior 2-week period: 25.9

Franklin County COVID-19 Data

Western Mass COVID-19 County Data Dashboard

Current 2-Week Period: June 26–July 9, 2022 Prior 2-Week Period: June 19–July 2, 2022

CASES

Confirmed Cases (current 2 week period) 180 Prior 2-week period: 174

Cumulative Confirmed Cases: 12,445

Average Daily Cases per 100,000

(current 2 week period)

18.1

MA: 19.3

Prior 2-week period: 17.5

TESTS

Tests (current 2 week period)

3,454 Prior 2-week period: 3,741

Percent Positive Tests (current 2 week period)

5.79% MA: 7.05%

Prior 2-week period: 5.29%

DEATHS

Deaths (current 2 week period)

Cumulative Confirmed & Probable Deaths: 151

Symbols indicate change when compared to prior two-week period. For New Cases, Incidence per 100,000, and Total Tests: Higher (upward arrow) means the number in the current twoweek period is higher than the prior period. Lower (downward arrow) means the number in the current two-week period is lower than prior two-week period. No change (equal sign) means the number in the current two-week period is the same as the prior period. For Percent Positivity: less than 0.10% difference in the percent positivity is considered No change (equal sign).

Data sources: MDPH, 7/14/2022 COVID-19 Weekly Public Health *Report* Raw Data & *COVID-19 Daily* Dashboard https://www.mass.gov/info-details/covid-19-responsereporting.



Hampden County COVID-19 Data

Western Mass COVID-19 County Data Dashboard Current 2-Week Period: June 26–July 9, 2022 Prior 2-Week Period: June 19–July 2, 2022

CASES

Confirmed Cases (current 2 week period) **1,628** Prior 2-week period: 1,403

Cumulative Confirmed Cases: 148,522

Average Daily Cases per 100,000

(current 2 week period)

25.0

MA: 19.3

Prior 2-week period: 21.3

TESTS

Tests (current 2 week period)

22,292 Prior 2-week period: 25,082

Percent Positive Tests (current 2 week period)

7.95% MA: 7.05%

Prior 2-week period: 6.27%

DEATHS

Deaths (current 2 week period) 12

Cumulative Confirmed & Probable Deaths: 1,863

Symbols indicate change when compared to prior two-week period. For New Cases, Incidence per 100,000, and Total Tests: Higher (upward arrow) means the number in the current twoweek period is higher than the prior period. Lower (downward arrow) means the number in the current two-week period is lower than prior two-week period. No change (equal sign) means the number in the current two-week period is the same as the prior period. For Percent Positivity: less than 0.10% difference in the percent positivity is considered No change (equal sign).

Data sources: MDPH, 7/14/2022 COVID-19 Weekly Public Health Report Raw Data & COVID-19 Daily Dashboard <u>https://www.mass.gov/info-details/covid-19-response-</u> reporting,



Hampshire County COVID-19 Data

Western Mass COVID-19 County Data Dashboard

Current 2-Week Period: June 26–July 9, 2022 Prior 2-Week Period: June 19–July 2, 2022

CASES

Confirmed Cases (current 2 week period) 507 Prior 2-week period: 498

Cumulative Confirmed Cases: 33,954

Average Daily Cases per 100,000

(current 2 week period)

22.3

MA: 19.3

Prior 2-week period: 21.7

TESTS

Tests (current 2 week period)

9,688

Prior 2-week period: 10,815



MA: 7.05%

Prior 2-week period: 5.19%

DEATHS

Deaths (current 2 week period)

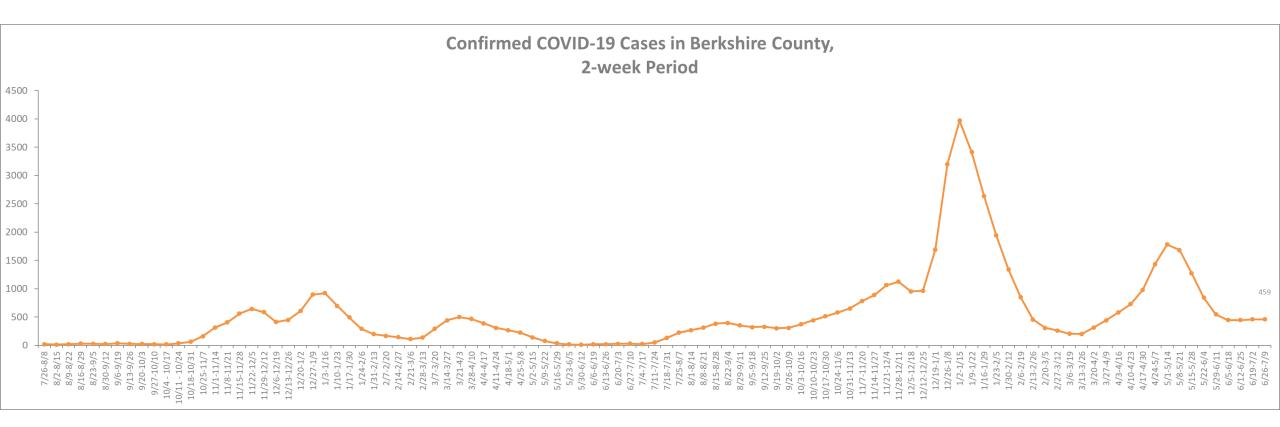
Cumulative Confirmed & Probable Deaths: 368

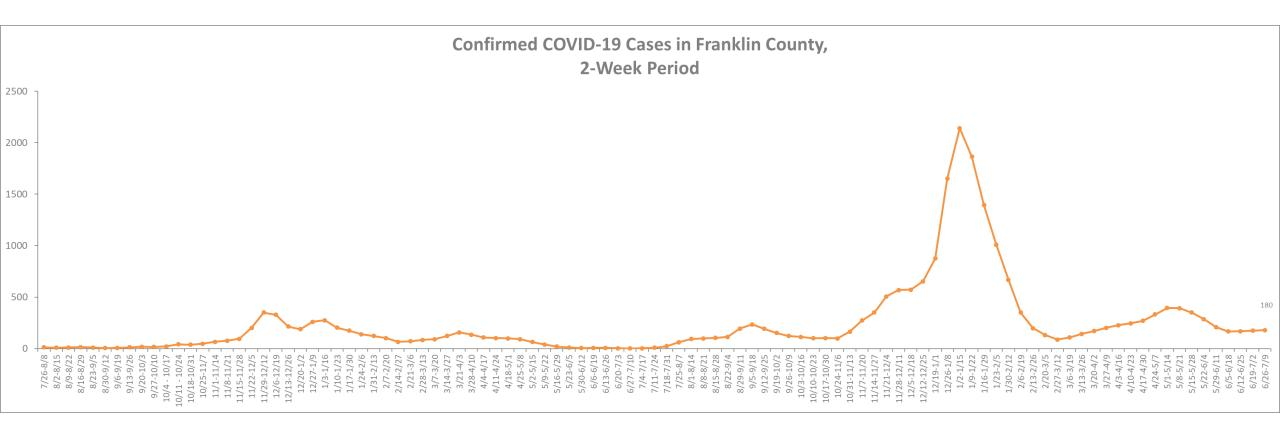
Symbols indicate change when compared to prior two-week period. For New Cases, Incidence per 100,000, and Total Tests: Higher (upward arrow) means the number in the current twoweek period is higher than the prior period. Lower (downward arrow) means the number in the current two-week period is lower than prior two-week period. No change (equal sign) means the number in the current two-week period is the same as the prior period. For Percent Positivity: less than 0.10% difference in the percent positivity is considered No change (equal sign).

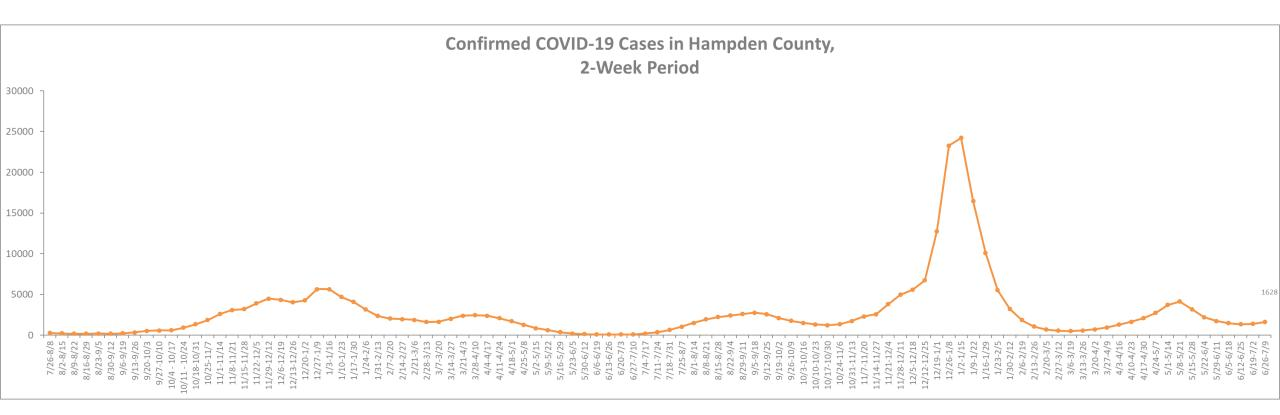
Data sources: MDPH, 7/14/2022 COVID-19 Weekly Public Health *Report* Raw Data & *COVID-19 Daily* Dashboard https://www.mass.gov/info-details/covid-19-responsereporting.

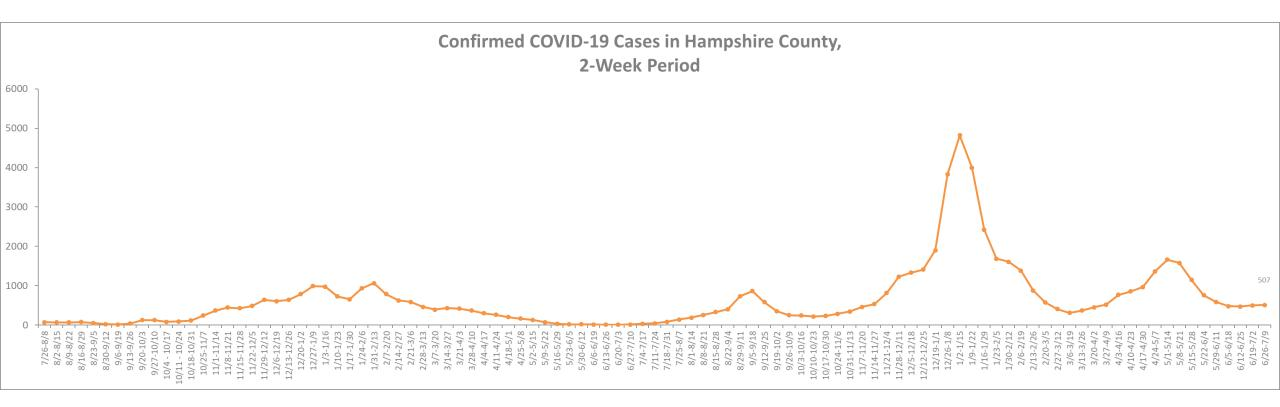


Confirmed COVID-19 Cases Over Time









- Data sources(<u>https://www.mass.gov/info-details/covid-19-response-reporting</u>)
 - MDPH Weekly COVID-19 Public Health Report. Current two week data is from most recent Public Health Report. Prior two week data is from prior week's Public Health Report. Please note that there is an overlap in periods as MDPH reports weekly on rolling two week reporting periods, which they use for their comparisons. We report data in this way to be consistent with MDPH reporting.
 - MDPH COVID-19 Daily Dashboard. Date corresponding to most recent MDPH Weekly COVID-19 Public Health Report.
- Deaths include probable and confirmed deaths.
- MDPH changed their reporting of county data on 8/12/20. Previously, county cases were in the Daily COVID-19 Dashboard report and included probable and confirmed cases. Beginning 8/12/20, county data is now reported in the Weekly COVID-19 report and cases only include confirmed cases. Thus, we are not currently able to show new case county-level data and other county-level data over time for periods prior to 8/12/20.
- MDPH changed their probable case definition on 9/2/20.

